
GESTATION

CONSTANT WATER LEVEL STAINLESS STEEL TUBE



- · Kit composition:
- 1 VRH 3D membrane valve
- 1 Ø15x21 mm stainless steel tube, L1,2m 2 galvanized fixing brackets, M8 thread Ø
- Pressure: 0.5 to 2.5 bar
- Flow rate : 3.6 to 4.2 L/min
- · Easy valve opening/closing
- Needs no electrical or mechanical energy

1/2 INCH DRINKER KIT



- Kit composition :
- 1 Ø15 x 21 mm stainless steel tube, L 750 mm, 30° elbow bend, 4 attachment holes on 2 welded lugs 1 stainless steel push button nipple drinker
- · Fasteners not included
- Suitable for mating stall, gestation stall, loading quay

WATERING START-END ON FEEDING STATION



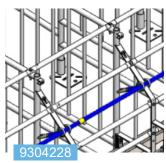
- · Kit composition:
- 1 Ø15 x 21 mm stainless steel tube, L 750 mm
- 2 stainless steel brackets Ø15 x 21 stainless-steel fasteners
- and cap included

STAINLESS STEEL TUBE & DRINKER ASSEMBLY



- Kit composition :
- 1 Ø15x21 mm stainless steel tube, L 1m 1 stainless steel drinker & nipple drinker Fasteners included (stainless steel) for fixing to 50 mm PP partition
- Dimensions (mm): HT 1400, W 210, D 160
- Adjustable water flow rate up to 5 L/min
- 2 Ø8 drilled holes for fitting drinker

WATERING ON FEEDING STATION (1 DRINKER / PLACE)



- · Kit composition :
- 1 pushbutton stainless steel nipple drinker, $\frac{1}{2}$ inch $\frac{1}{2}$ nozzle,
- 2 or 3-place stainless steel tube, ½ inch
- 2 stainless steel fixing brackets Stainless steel nipple and sleeve Fasteners and resin included

1/2" DRINKER KIT ON BARRED BARRIER



- · Kit composition :
- 1 Ø15 x 21 mm stainless steel tube, L 750 mm
- 1 pushbutton stainless steel nipple drinker, ½ inch ♂ nozzle,
- Fasteners included
- Suitable for mating stall, gestation stall, fattening

STAINLESS STEEL DRINKER ON BARRED BARRIER



- Kit composition :
- 1 drinker & nipple drinker
- 1 Ø15X21 mm tube, L 1000 mm Stainless steel fasteners included
- Dimensions : HT300, W210, D160
- Adjustable water flow rate up to 2.5 L/min
- To be attached 35-40 cm from the ground
- Also available as drinker alone (Ref. 1101007)

GESTATION

WATER JOIN KIT Ø10 (0.5 M) BETWEEN 2 TUBES



- Kit composition:
 2 female fast connectors in G1/2
 and Ø10 plastic tube
- Adaptable length to suit requirement

DOUBLE WATER JOIN KIT Ø10 FOR SUPPLY IN Ø25



- Kit composition:
 2 delivery points
 1 fast connector for Ø25 tube
 Ø10 plastic tube
 At the ends, female fast connectors in G1/2
- Adaptable length to suit requirement

WATER JOIN KIT Ø10 (2 M) FOR SUPPLY IN Ø25



- Kit composition :
- 1 fast connector for Ø25 tube 2m of Ø10 plastic tube
- 1 female fast connector in G1/2
- Adaptable length to suit requirement

FARROWING

NIPPLE DRINKER ON GALVANISED LID



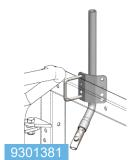
- · Kit composition:
- 1 stainless steel nipple drinker, ♂ nozzle
- 1 Ø15 x 21 MF L 750 mm tube
- 2 brackets for Ø15 x 21 tube
- 2 shims for stainless steel tube Fasteners included
- Suited for use with a galvanised lid above the trough

TUBE L 750 MM (INCLUDING BRACKET)



- Kit composition :
- 1 Ø15 x 21 mm stainless steel tube, L 750 mm
- Fasteners included for assembly of the system on the farrowing stall frame (stainless steel fasteners)
- · Piglet drinker not supplied

SINGLE WATERTEK ON FRAME L 500 MM



- Kit composition :
- 1 Ø15x21 MF, L500mm, 30° elbow bend 1 pushbutton nipple drinker
- 1 U bracket for Ø15 x 21 tube Stainless steel M8 fasteners
- Fixed to the top of the farrowing stall frames
- Rotational moulded clamp option on trough

PIGLET DRINKER, ½ INCH♀ **NOZZLE**



1102001

- Stainless steel nipple drinker
- Dimensions : H 120, W 110, D 72
- Threaded ½ inch ♀ nozzle
- 2 x Ø11 drill holes, 85 mm centre distance
- Ø15 x 21 mm tube not supplied
- To be fixed 6-8 cm from the ground
- Also available as nipple drinker alone (Ref. 1107302)

DOUBLE WATERTEK



- Kit composition :
- 1 stainless steel tube, Ø15 x 21, L 900 mm
- 1 stainless steel pushbutton nipple drinker
- 1 stainless steel drinker for piglet
- 2 stainless steel brackets for Ø15
- x 21 tube

Stainless steel fasteners included

TUBE AND WEANING DRINKER ASSEMBLY



- Kit composition :
- 1 Ø15 x 21 mm tube, L 750 mm 1 drinker with nipple drinker Fastenings included for assembly on 50 mm-thick PVC partition
- Dimensions: H 233, W 140, D 110
- 2 x Ø8 drill holes, 87mm interaxial
- Adjustable water flow rate up to 5L / min

DUAL SOW / PIGLET STAINLESS STEEL BOWL KIT



- · Kit composition :
- 1 stainless steel tube, Ø15 x 21, L 1000 mm, 30° elbow bend
- 1 galvanised steel bracket
- 1 drinker bowl with nipple drinker Stainless-steel fasteners included
- 2 x Ø12 drill holes, 76 mm interaxial
- Water flow rate adjustment by screw on tube

ST.STEEL PIPE + DRINKER FOR 30X500 PANEL



- · Kit composition :
- 1 stainless-steel piglet drinker
- 1 stainless-steel tube, Ø15 x 21, L 320 mm
- 1 stainless-steel elbow Ø15 x 21 MF 90°
- Stainless-steel fixations, screws and bolts included

FARROWING

WATER JOIN KIT Ø10 (0.5 M) BETWEEN 2 TUBES



- Kit composition:
 2 female fast connectors in G1/2
 and Ø10 plastic tube
- Adaptable length to suit requirement

DOUBLE WATER JOIN KIT Ø10 FOR SUPPLY IN Ø25



- Kit composition:
 2 delivery points
 1 fast connector for Ø25 tube
 Ø10 plastic tube
 At the ends, female fast connectors in G1/2
- Adaptable length to suit requirement

WATER JOIN KIT Ø10 (2 M) FOR SUPPLY IN Ø25



- Kit composition :
- 1 fast connector for Ø25 tube 2m of Ø10 plastic tube
- 1 female fast connector in G1/2
- Adaptable length to suit requirement

WEANING

STAINLESS STEEL TUBE KIT L750 MM & 1 DRINKER



- Kit composition :
- 1 Ø15 x 21 mm s.steel tube, L 750 mm
- 1 s.steel drinker with nipple drinker Stainless steel fasteners for assembling the system on a 35mm-thick PVC partition
- Also available as drinker alone (Ref. 1104005)

STAINLESS STEEL DRINKER



- S.steel drinker with nipple drinker, for piglets up to 35 kg
- Threaded ½ inch ♀ nozzle
- Dimensions (mm): H 233, W 140,
 D 110
- Adjustable water flow rate up to 5L/min
- Ø15 x 21 s.steel tube not supplied
- To be attached 10-15 cm from the ground

SERIAL SUPPLY KIT AND 1 DRINKER



- Kit composition :
- 1 Ø15x21mm s.steel tube, L 750 mm
- 1 s.steel drinker with nipple drinker
- 1 stainless steel cap

Stainless steel fasteners included for assembling the system on a 35mm-thick PVC partition

 Option : Connection kit, L 400 mm

WATER JOIN KIT Ø10 (0.5 M) BETWEEN 2 TUBES



- Kit composition:
 2 female fast connectors in G1/2
 and Ø10 plastic tube
- Adaptable length to suit requirement

SERIAL SUPPLY KIT AND 2 DRINKERS



- Kit composition :
- 1 Ø15x21mm s.steel tube, L 750 mm 2 s.steel drinkers with nipple drinker
- 1 stainless steel cap

Stainless steel fasteners included for assembling the system on a 35mm-thick PVC partition

• Option : Connection kit, L 400 mm

WATER JOIN KIT Ø10 (2 M) FOR SUPPLY IN Ø25



- Kit composition :
- 1 fast connector for Ø25 tube 2m of Ø10 plastic tube
- 1 female fast connector in G1/2
- Adaptable length to suit requirement

SERIAL SUPPLY KIT AND 3 DRINKERS



- · Kit composition :
- 1 Ø15x21mm s.steel tube, L 750 mm 3 s.steel drinkers with nipple drinker
- 1 stainless steel cap

Stainless steel fasteners included for assembling the system on a 35mm-thick PVC partition

 Option : Connection kit, L 400 mm

DOUBLE WATER JOIN KIT Ø10 FOR SUPPLY IN Ø25



- Kit composition :
- 2 delivery points 1 fast connector for Ø25 tube Ø10 plastic tube
- At the ends, female fast connectors in G1/2
- Adaptable length to suit requirement

FATTENING

S.STEEL TUBE AND 40 MM DRINKER ASSEMBLY




- Kit composition :
- 1 tube, Ø15 x 21 mm, L 750 mm 1 s.steel drinker with nipple drinker S.steel fasteners for 40 mm-thick PVC or polypropylene partition
- Also exists for 50mm thick partition
- To be fixed 25-30 cm from the ground
- Also available as drinker alone (Ref. 1105004)

DISTRIBUTION ON TROUGH WITH 2 NIPPLE DRINKERS



- Kit composition :
- 1 Ø15x21mm s.steel tube, L 1000 mm 2 stainless steel push button nipple drinkers
- 4 stainless steel fasteners included for assembling the system on 50 mm-thick PVC partition

SERIAL SUPPLY KIT AND DRINKER



- Kit composition :
- 1 Ø15x21mm s.steel tube, L 750 mm 1 s.steel drinker with nipple drinker 1 stainless steel cap
- Stainless steel fasteners included for assembling the system on a 40 or 50 mm-thick PVC partition
- Option : Water join kit, L 400 mm

1/2 INCH DRINKER KIT



- Kit composition :
- 1 Ø15 x 21 mm stainless steel tube, L 750 mm, 30° elbow bend, 4 attachment holes on 2 welded lugs 1 stainless steel push button nipple drinker
- · Fasteners not included
- Suitable for mating stall, gestation stall, loading quay

SERIAL SUPPLY KIT AND 2 DRINKERS



- Kit composition :
- 1 Ø15x21mm s.steel tube, L 750 mm 2 s.steel drinkers with nipple drinker 1 stainless steel cap
- Stainless steel fasteners included for assembling the system on a 40 or 50 mm-thick PVC partition
- Option : Water join kit, L 400 mm

1/2" DRINKER KIT ON BARRED BARRIER



- Kit composition :
- 1 Ø15x21mm s.steel tube, L 750 mm 1 pushbutton stainless steel nipple drinker, ½ inch ♂ nozzle,
- Fasteners included
- Suitable for mating stall, gestation stall, fattening

STAINLESS STEEL DRINKER



- S.steel drinker with nipple drinker, for pigs from 25 to 110 kg
- Threaded 1/2 inch ♀ nozzle
- Dimensions (mm):
 H 293, I 192, P 117
- Adjustable water flow rate up to 5L/min
- Ø15 x 21 s.steel tube not supplied
- To be attached 25-30 cm from the ground (3 holes Ø8,5)

WATER JOIN KIT Ø10 (0.5 M) BETWEEN 2 TUBES



- Kit composition :
 - 2 female fast connectors in G1/2 and Ø10 plastic tube
- Adaptable length to suit requirement

FATTENING

WATER JOIN KIT Ø10 (2 M) FOR SUPPLY IN Ø25



- Kit composition:
 1 fast connector for Ø25 tube
 2m of Ø10 plastic tube
 1 female fast connector in G1/2
- Adaptable length to suit requirement

DOUBLE WATER JOIN KIT Ø10 FOR SUPPLY IN Ø25



- Kit composition:
 2 delivery points
 1 fast connector for Ø25 tube
 Ø10 plastic tube
 At the ends, female fast connectors in G1/2
- Adaptable length to suit requirement

MATING STALLS

1/2 INCH DRINKER KIT



- Kit composition :
- 1 Ø15 x 21 mm stainless steel tube, L 750 mm, 30° elbow bend, 4 attachment holes on 2 welded lugs 1 stainless steel push button nipple drinker
- · Fasteners not included
- Suitable for mating stall, gestation stall, loading quay

1/2" DRINKER KIT ON BARRED BARRIER



- Kit composition :
- 1 Ø15 x 21 mm stainless steel tube, L 750 mm
- 1 pushbutton stainless steel nipple drinker, ½ inch ♂ nozzle,
- Fasteners included
- Suitable for mating stall, gestation stall, fattening

STAINLESS STEEL DRINKER ON BARRED BARRIER



- Kit composition :
- 1 drinker & nipple drinker
- 1 Ø15X21 mm tube, L 1000 mm Stainless steel fasteners included
- Dimensions : HT300, W210, D160
- Adjustable water flow rate up to 2.5 L/min
- To be attached 35-40 cm from the ground
- Also available as drinker alone (Ref. 1101007)

WATER JOIN KIT Ø10 (0.5 M) BETWEEN 2 TUBES



- · Kit composition :
 - 2 female fast connectors in G1/2 and Ø10 plastic tube
- Adaptable length to suit requirement

STAINLESS STEEL DRINKER



- S.steel drinker with nipple drinker, for sows and boars
- Threaded 1/2 inch ♀ nozzle
- Dimensions (mm) : H 300, I 210, P 160
- Adjustable water flow rate up to 5L/min
- Ø15 x 21 s.steel tube not supplied
- To be attached 35 cm from the ground minimum

WATER JOIN KIT Ø10 (2 M) FOR SUPPLY IN Ø25



- · Kit composition:
- 1 fast connector for Ø25 tube 2m of Ø10 plastic tube
- 1 female fast connector in G1/2
- Adaptable length to suit requirement

STAINLESS STEEL TUBE & DRINKER ASSEMBLY



- Kit composition :
- 1 Ø15x21 mm stainless steel tube, L 1m 1 stainless steel drinker & nipple drinker Fasteners included (stainless steel) for fixing to 50 mm PP partition
- Dimensions (mm): HT 1400, W 210, D 160
- Adjustable water flow rate up to 5 L/min
- 2 Ø8 drilled holes for fitting drinker

DOUBLE WATER JOIN KIT Ø10 FOR SUPPLY IN Ø25



- Kit composition :
- 2 delivery points
- 1 fast connector for Ø25 tube Ø10 plastic tube
- At the ends, female fast connectors in G1/2
- Adaptable length to suit requirement